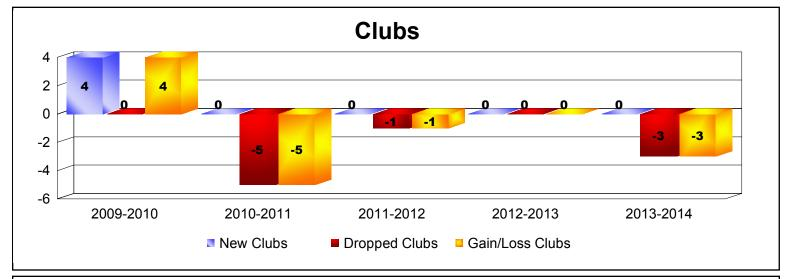
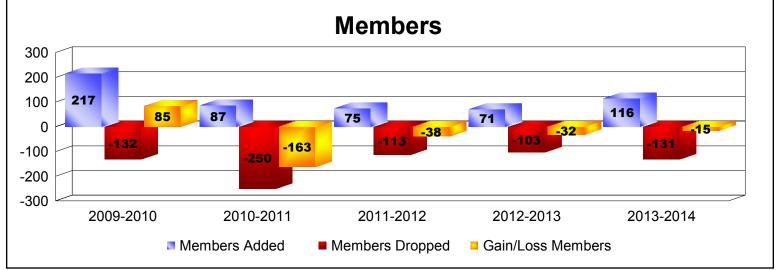
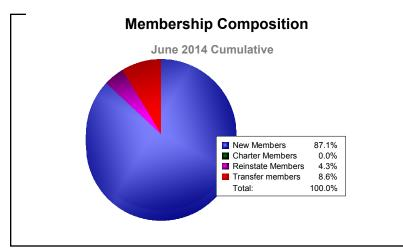
District 3 H

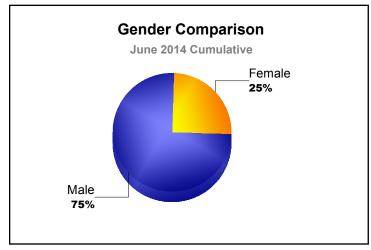
As of June 2014 Cumulative

Year	New Clubs	Dropped Clubs	Gain/ Loss Clubs	New Members	Charter Members	Reinstate Members	Transfer Members	Total Member Added	Total Members Dropped	Gain/ Loss Members
2009-2010	4	0	4	86	121	4	6	217	-132	85
2010-2011	0	-5	-5	71	2	11	3	87	-250	-163
2011-2012	0	-1	-1	67	0	4	4	75	-113	-38
2012-2013	0	0	0	65	0	2	4	71	-103	-32
2013-2014	0	-3	-3	101	0	5	10	116	-131	-15
Average	1	-2	-1	78	25	5	5	113	-146	-33









MBR0065 Page 1 of 1 9/2/2014 12:31:55PM